

PSC89DRO

Demand controller



External serial terminal.

Digital Outputs

Quantity: 8 Open collector

Contacts rated: 50 mA @ 24 Vdc Maximum voltage: 35 Vdc Status indicator LEDs

Digital Inputs

Quantity: 8

Input impedance: 10 kW. External dry contact

Sensors

• Toroidal transformers: Quantity: up to three Type: AC voltage

Measurement range: 0/200 A

Pulses input: Quantity: 1

Input impedance: 10 kW Type: external dry contact

Measurement range: 0.01/99.99 P/Wh.

Serial Port

Type: RS232. Signals: TX. RX. 0 V Connector: DB9S. Speed: 9600 Baud.

Data format: 8 bits, 2 stop bits, no parity.

Bicolor LEDs in TX and RX

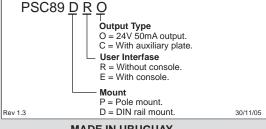
Power Supply

18 Vac ±15%, 24 Vdc ± 15% Power consumption: lower than 20VA

Operating temperature: 0 - 50 °C Humidity: 0 - 85 % RH non-condensing

DIN rail mount Weight

Order Code



MADE IN URUGUAY

FUNCTION

Programmable demand controller.

DESCRIPTION

The PSC89DEC connects and disconnects loads during user programmable periods. It supervises the demand and limits it to the configured value through load

The load disconnection criteria is programmed by the user through priorities.

It has sensor inputs for toroidal transformers or pulses supplied by the electricity meter and 8 output relays for the command of contacts.

The configuration could be done trhough serial port.

OPERATION

The loads are connected and disconnected according to dates, periods and priorities set by the user.

The demand is constantly monitored and if it exceeds the configured maximum limit or the set value of an active period, the controller disconnects loads starting with the ones of lowest priority.

When the power consumption decreases reconnects the loads of highest priority

During high demand periods, the controller reduces the demand cycling loads of the same priority.

The user sets:

Time setting

Measurement mode: single-phase, three-phase with 2 or 3 sensors, pulses.

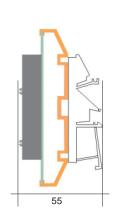
Load operation mode: Automatic, Manual.

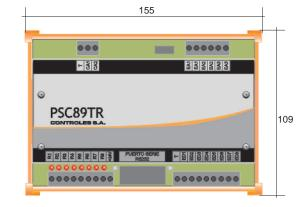
Maximum installation limit.

Power limit of up to 10 different time intervals.

Each load priority level.

Month, date, time during the load is active.





Dimensions in mm Tolerance +/- 0.5mm.

CONTROLES S.A. Av. Rivera 3314 11300 - Montevideo - URUGUAY

Phone: +598 2 622 0651 Fax: +598 2 622 2048 info@controles.com www.controles.com